
# **ANBIC**®

### **Low Volume DC Peristaltic Pump - Viton**



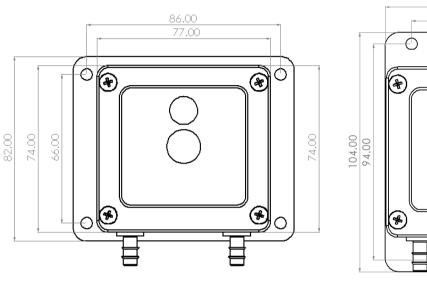
## **OPERATING INSTRUCTIONS**

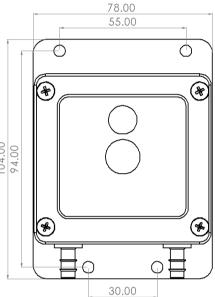
leading best practice in livestock health management

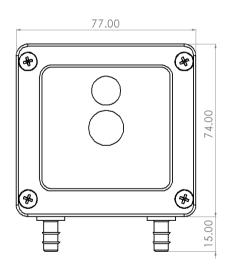
#### Introduction

The Low Volume Peristaltic Pump is supplied as stand-alone pump. It is supplied with or without a stainlesssteel mounting plate. The pump is supplied as a 9, 12 or 24V version with a 6.0mm viton tube. Viton tubing is suitable for use with chemicals containing Lactic Acid or Chlorine Dioxide.

#### **Specifications**







**Pump delivery** – These are **<u>nominal</u>** figures using water at room temperature with a one metre suction and delivery tube:

.

Output	Voltage	Delivery Rate 6.0mm Bore ml/min
Fixed	9V 12V 24V	700 440 250

.

#### Installation

#### Pump

The pump will turn clockwise when in operation. Liquid intake is on the left-hand spigot and delivery is on the right-hand spigot when viewed from the pump front.

#### Mounting

The pump is designed to be fitted to a suitable plastic or metal enclosure with the correct cut out. Fixing holes are provided on the mounting plate for M4 screws.

#### Power

The 9, 12 or 24V DC supply should be connected to the appropriate pump using the terminals on the back of the motor. The positive terminal is marked RED and the other terminal will be 0V. The pump draws the following currents when run at room temperature:

	Running Current (approximate)	
9V	2 Amp	
12V	1 Amp	
24V	0.5 Amp	

#### Operation

The pump will run in response to application of a DC voltage and stops on removal of the DC voltage. There are no other controls.

#### Pump Maintenance

I.

The peristaltic pump tube should be checked regularly for wear. It should also be kept clean and lubricated with silicone grease. We also recommend that the tube be changed at regular intervals, depending upon how long the pump has been in use and the type of fluid being pumped through it.

#### Troubleshooting

Fault	Cause	Remedy
Pump does not work	Pump is connected to the supply.	Check that pump is connected to supply voltage.
	The supply is Switched OFF.	Switch the supply ON.
	Pump is drawing current but not running.	Check the supply is capable of supplying the required current.
No pump output delivery	Pump is not running.	Connect the power to the pump.
	Spinner assembly is not running clockwise.	Reverse the supply connections.
	Inlet tube is not connected to the left-hand Spigot.	Connect the inlet (suction) tube to the left-hand spigot.
	Suction tube assembly is not properly inserted into chemical drum.	Insert the suction tube into the drum.
	Stiffener not fitted to the suction tube.	Fit a stiffener tube; this will help with keeping the suction tube to the bottom of the drum.
	Kinks in the suction and/or delivery tube.	Remove the kink and make sure it does not happen in the same place again.
Pump does not lift the liquid	Peristaltic tube needs replacing.	Replace the tube with correct size bore, spigot and shore hardness.
Chemical seems to lift and then drop back.	Peristaltic tube needs replacing.	Replace the tube with correct size bore, spigot and shore hardness.
	Air getting inside the tube.	Check if the suction tube is fitted tight on the spigot and if necessary, fit a jubilee clip.

#### Parts Listing

The following spare parts are available to order separately:

ALP/101-VI606 Viton Peristaltic Tube	ALP/102-VI Viton Roller Assembly
6.0mm bore	
ALP/103 Pump block and cover	ALP/115 Silicone grease
	ALP/100-9, ALP/100-12-LI, ALP/100-24 DC Motor (9, 12 or 24V)

The information in this leaflet is for general information and guidance only. Ambic Equipment Ltd does not provide any warranty on the application of Pumps or Pump Assemblies. It is recommended that customers carry out life tests for their particular application to determine suitability prior to use. The information provided is given in good faith and believed to be current and correct at the time of publication. Ambic Equipment Ltd cannot accept responsibility for any errors or omissions contained in this document.



Ambic Equipment Limited, 1 Parkside, Avenue Two, Station Lane, Witney, Oxfordshire, OX28 4YF. England Tel: +44 (0)1993 776555 Fax: +44 (0)1993 779039 www.ambic.co.uk